
Advisor Guide

Allianz Index Advantage Income ADV® Variable Annuity



Contents

A MODERN APPROACH to managing transition and longevity risk Help your clients build stronger retirement portfolios by implementing a risk management	PAGE 1
solution that can help address market factors	PAGE 2
Flexibility to actively manage client assets	PAGE 3
ROBUST INVESTMENT CHASSIS	PAGE 4
GENERATE MORE income alpha	PAGE 6
A closer look at increased income alph	CI PAGE 6
A GUARANTEED SOURCE of retirement income with choices to match your clients' needs	PAGE 7
WHY CONSIDER the Increasing Income option?	PAGE 8
Our Increasing Income option can help in three ways	PAGE 8
Allianz has a history of providing income increases	PAGE 8
20 YEARS of increasing income potential and a level of protection	PAGE 9
Case studies	PAGE 10
ABOUT ALLIANZ	ACK COVER

A modern approach to managing transition and longevity risk

Allianz Index Advantage Income ADV® Variable Annuity offers an advisor-centric product design, increasing income potential, and fintech integration to help registered investment advisers deliver, sustain, and demonstrate value to their clients.



DELIVER VALUE

with our advisor-centric product design

Key product design elements:

- Low, all-in annual fee of 0.95%¹
- No withdrawal charges²
- Robust investment chassis
- Ability to generate more income alpha



SUSTAIN VALUE

with increasing income potential

Our groundbreaking Increasing Income option³ provided by the Income Benefit rider can help clients sustain the value of their retirement income amid the current inflationary environment and beyond.



DEMONSTRATE VALUE

with fintech integration

Leveraging your preferred existing financial planning software, we can help you demonstrate the value of integrating insurance solutions to help your clients feel more prepared for retirement.

INVESTMENT AND INSURANCE PRODUCTS ARE: • NOT FDIC INSURED • NOT INSURED BY ANY FEDERAL GOVERNMENT AGENCY

- NOT A DEPOSIT OR OTHER OBLIGATION OF, OR GUARANTEED BY, THE BANK OR ANY OF ITS AFFILIATES
- SUBJECT TO INVESTMENT RISKS, INCLUDING POSSIBLE LOSS OF THE PRINCIPAL AMOUNT INVESTED

¹ Index Advantage Income ADV® includes a product fee of 0.25%. Automatically included with the contract at issue, the Income Benefit includes a rider fee of 0.70%. Both fees are accrued daily and deducted on each quarterly contract anniversary.

²7-year market value adjustment (MVA) applicable to each purchase payment. 10% purchase payments annually free of MVA.

³A Level Income option is available and provides a higher starting income payment that will remain the same every year for life.



HELP YOUR CLIENTS build stronger retirement portfolios by implementing a risk management solution that can help address:



Allianz Index Advantage Income ADV® Variable Annuity offers a unique combination of features, including **indexed return potential** with the opportunity for varying levels of protection through multiple crediting methods (also called index strategies), **tax deferral** with the opportunity to grow your savings faster, a variety of **lifetime payout options**, and **death benefit options**.

This material must be preceded or accompanied by a current prospectus for Allianz Index Advantage Income ADV° Variable Annuity, the Allianz Index Advantage Income ADV° client brochure, index options guide, product profile, and index strategy inserts.

For more complete information about Allianz Index Advantage Income ADV® Variable Annuity and the variable option, contact Allianz Life Financial Services, LLC for a prospectus. The prospectuses contain details on investment objectives, risks, fees, and expenses, as well as other information about the index variable annuity and the variable option, which your clients should carefully consider. Encourage your clients to read the prospectuses thoroughly before sending money.

Withdrawals will reduce the contract value and the value of any potential protection benefits. Withdrawals may be subject to a market value adjustment. All withdrawals are subject to ordinary income tax and, if taken prior to age 59½, may be subject to a 10% federal additional tax.

As with any investment vehicle, registered index-linked annuities (RILAs) are subject to risk – including possible loss of principal. Investment returns and principal will fluctuate with market conditions so that contract values, upon distribution, may be worth more or less than the original cost.



FLEXIBILITY to actively manage client assets:



Performance Lock

Our innovative feature, combined with our first-class service model, provides you with a level of control to potentially **capture gains and limit losses** on each index option. It's available on all of the index strategies.



Reallocate at the end of index year

If objectives change or markets evolve, you have the ability to reallocate each index anniversary among the index strategies before your clients begin receiving income payments.

BY THE NUMBERS since inception:

435K - Total Performance Locks executed

11.5% - Average value of locked-in index option value

\$2.3B - Total amount of gains that have been locked in¹

→ FOR INFORMATION on the current rates offered, visit www.allianzlife.com/indexincomeadvrates.

¹The total number of Allianz Life Insurance Company of North America RILA contracts that applied the Performance Lock feature from 9/16/2013 to 12/31/2023 was 101,690. Of those contracts, there were 435,690 Performance Locks executed. Potential performance credit varies by index option. Past performance is not an indication of future results.

Rates will vary by index option. Caps cannot be less than 10% for a 6-year term and 5% for a 3-year term. Index Performance Strategy and Index Guard Strategy caps, Index Precision Strategy Trigger Rates, and Index Dual Precision Strategy Trigger Rates cannot be less than 3% for a 1-year term. Index Protection Strategy caps and Trigger Rates cannot be less than 0.50%. Participation Rates for multi-year terms cannot be less than 100%. For current rates, please refer to www.allianzlife.com/RILAincomeadvrates.

Each index option is the combination of an index strategy, the index, the time period for measuring index performance (term), and the buffer and floor amount. These unmanaged indexes are not intended to represent specific mutual funds. Investors cannot invest directly in an index.

Executing a Performance Lock may result in your clients receiving less than the performance credit they would have received had the index option not been locked. You will not know in advance the return your clients will receive by executing a Performance Lock. It is possible to lock in a negative return. We will not provide advice or notify you or your client regarding whether a Performance Lock should be executed, the optimal time to do so, or if a Performance Lock is executed at a sub-optimal time. We are not responsible for any losses related to your or your client's decision whether or not to execute a Performance Lock.



DELIVER VALUE with our advisor-centric product design

Our advisor-centric product design puts you in control to help deliver value in managing your clients' assets and key planning milestones, based on their specific retirement needs.

Robust investment chassis

Whether your clients are looking to reduce volatility or increase market potential, our diverse lineup of index options can help provide a potential alternative to traditional investments by offering different levels of protection and upside potential.



Breadth and depth of index options



Flexibility to actively manage client assets



No withdrawal charges¹

Indexes available:

Large cap S&P 500° Index Nasdaq-100° Index

Small cap Russell 2000® Index

International EURO STOXX 50°

iShares® MSCI Emerging

Markets ETF

INDEX OPTIONS

Each index option is a combination of:

Customize
your clients'
allocations
with at least
one or more
index options,
each offering
a unique risk/
return objective
to help meet
various investor
profiles.

Crediting methods*	Indexes	Terms**	Levels of protection
 Index Performance Strategy Index Precision Strategy Index Dual Precision Strategy Index Guard Strategy Index Protection Strategy with Cap Index Protection Strategy with Trigger 	 S&P 500 Index Russell 2000 Index Nasdaq-100 Index iShares MSCI Emerging Markets ETF EURO STOXX 50 	• 1-year • 3-year • 6-year	Buffer Floor 100% protection from negative index returns

^{*}Also known as an index strategy.

^{**}Time period for measuring index performance.

¹7-year market value adjustment (MVA) applicable to each purchase payment. 10% purchase payments annually free of MVA.

Take a closer look at the index options

MULTI-YEAR TERMS: 6 or 3 years

Indexes available ■ S&P 500° Index ■ Russell 2000° Index					
Strategy	Protection level	If the market is UP	If the market is DOWN		
Index PERFORMANCE Strategy	10% buffer 20% buffer	Provides different levels of performance potential (includes a participation rate and may be capped or uncapped) based on the level of buffered protection	Provides a level of protection with a buffer that absorbs a certain percentage of negative index return		

1-YEAR TERM

Indexes available ■ S&P 500° Index ■ Russell 2000° Index ■ Nasdaq-100° Index ■ iShares° MSCI Emerging Markets ETF ■ EURO STOXX 50°				
Strategy	Protection level	If the market is UP	If the market is DOWN	
Index PERFORMANCE Strategy	10% buffer 20% buffer 30% buffer	Provides different levels of performance potential (may be capped or uncapped) based on the level of buffered protection	Provides a level of protection with a buffer that absorbs a certain percentage of negative index return	
Index PRECISION Strategy	10% buffer	Credits an annual predetermined trigger rate if the annual index return is zero, or positive	Provides a level of protection with a buffer that absorbs the first 10% of negative index return	
Index DUAL PRECISION Strategy	10% buffer 20% buffer 30% buffer	Credits an annual predetermined trigger rate if the annual index return is positive, zero, or negative and within the buffer	Negative index return equal to or within the buffer provides a positive credit of the trigger rate, but if it exceeds the buffer it provides a negative credit equal to the amount of negative return in excess of the buffer	
Index GUARD Strategy	-10% floor	Provides performance potential up to a cap	Provides a level of protection down to the -10% floor, which means you assume the first 10% of negative index return and no more	
Index PROTECTION Strategy with Cap,¹ Index PROTECTION Strategy with Trigger¹	100% protection from negative index returns	Credits performance potential up to a cap or an annual predetermined trigger rate depending on the strategy chosen, if the annual index return is zero or positive	No losses will occur due to negative index returns	

Deductions for contract fees and charges may result in a loss of principal and previously applied performance credits. They also reduce the amount available to receive future performance credits.

¹Index Protection Strategy with Cap (only available with Allianz® RILAs with the Income Benefit) and Index Protection Strategy with Trigger are the only index options available while receiving income.

Generate more income alpha

In addition to the potential growth that you generate for your clients managing the investment chassis, the unique value proposition of Allianz Index Advantage Income ADV® Variable Annuity is how it generates **income alpha**.

Here's how it works: Beginning at age 45, the annuity provides a **guaranteed income percentage increase** for each year your clients wait before beginning income payments (minimum waiting period is one index year). This means that your clients will have opportunities to grow their income without growing their assets. But if they experience any growth, then this feature will help generate an additional increase (or income alpha) in their future income.

A closer look at increased income alpha

This chart assumes a hypothetical 60-year-old client purchased an Index Advantage Income ADV® and plans to start income at a later date. The initial Lifetime Income Percentage would be 6.20%, under the single Level Income option, and would increase by 0.35% each year the client waits to start income.¹

In addition, it assumes that the annuity experiences positive performance credits (net annual 0.25% product fee and 0.70% rider fee) from the chosen index options and on the first Index Anniversary the contract value is \$100,000. As you can see, this chart shows the **impact of the guaranteed income** percentage increases AND the opportunity to build assets in index year 2.

	Contract value	Lifetime Income Percentage	Initial annual income payment
1 st Index Anniversary	\$100,000	6.55%	\$6,550
2 nd Index Anniversary	\$110,000	6.90%	\$7,590
What would have been the increase between the 1 st and 2 nd Index Anniversaries?	10% Contract value increase (net fees)	0.35% Guaranteed income percentage increase	15.9% Initial annual income payment increase

Even though the contract value only increased 10% from the first to the second Index Anniversary, the client's initial annual income payment would have increased

15.9% –

from \$6,550 to \$7,590. That's more income alpha for your clients.

This hypothetical chart is for illustrative purposes only and may not be appropriate for all consumers. This table is provided to show the effects of waiting to start income payments and how the guaranteed income percentage increase and the opportunity to build assets can work together. Keep in mind that the Lifetime Income Percentage has the opportunity to increase each year, even if clients experience a negative performance credit. It does not predict or project the actual results of a specific client.

Note: Lifetime Income Percentages for the Increasing Income payment option would be lower, and you must wait at least 1 index year before starting income.

¹ Any such increase may be counteracted if index returns result in a Performance Credit that is zero or negative.

A guaranteed source of retirement income with choices to match your clients' needs

With Allianz Index Advantage Income ADV® Variable Annuity and the Income Benefit rider, clients can choose between two income payment options, each with its own unique benefits:



Level Income provides the same income payment every year for the rest of their life.



Increasing Income provides income payments that begin lower with the potential to increase over time.

Decide the income option later – Take some stress off your clients now by letting them choose how to take income (single vs. joint, Level vs. Increasing) when they are ready to take it.

	Income Percentages					
	Level I	ncome	Increasing Income		Income percentage	
Age	Single	Joint	Single	Joint	increase	
50 or less	5.20%	4.70%	3.90%	3.40%	0.25%	
51	5.30%	4.80%	4.00%	3.50%	0.25%	
52	5.40%	4.90%	4.10%	3.60%	0.25%	
53	5.50%	5.00%	4.20%	3.70%	0.25%	
54	5.60%	5.10%	4.30%	3.80%	0.25%	
55	5.70%	5.20%	4.40%	3.90%	0.30%	
56	5.80%	5.30%	4.50%	4.00%	0.30%	
57	5.90%	5.40%	4.60%	4.10%	0.30%	
58	6.00%	5.50%	4.70%	4.20%	0.30%	
59	6.10%	5.60%	4.80%	4.30%	0.30%	
60	6.20%	5.70%	4.90%	4.40%	0.35%	
61	6.30%	5.80%	5.00%	4.50%	0.35%	
62	6.40%	5.90%	5.10%	4.60%	0.35%	
63	6.50%	6.00%	5.20%	4.70%	0.35%	
64	6.60%	6.10%	5.30%	4.80%	0.35%	
65	6.70%	6.20%	5.40% 4.90%		0.40%	
66	6.80%	6.30%	5.50%	5.00%	0.40%	
67	6.90%	6.40%	5.60%	5.10%	0.40%	
68	7.00%	6.50%	5.70%	5.20%	0.40%	
69	7.10%	6.60%	5.80%	5.30%	0.40%	
70	7.20%	6.70%	5.90%	5.40%	0.45%	
71	7.30%	6.80%	6.00%	5.50%	0.45%	
72	7.40%	6.90%	6.10%	5.60%	0.45%	
73	7.50%	7.00%	6.20%	5.70%	0.45%	
74	7.60%	7.10%	6.30%	5.80%	0.45%	
75	7.70%	7.20%	6.40%	5.90%	0.50%	
76	7.80%	7.30%	6.50%	6.00%	0.50%	
77	7.90%	7.40%	6.60%	6.10%	0.50%	
78	8.00%	7.50%	6.70%	6.20%	0.50%	
79	8.10%	7.60%	6.80%	6.30%	0.50%	
80	8.20%	7.70%	6.90%	6.40%	0.55%	

This chart compares options for Level Income and Increasing Income. It shows the income percentages and the annual income percentage increases to those percentages based on the payment option and the client's age on the Index Effective Date.

Beginning at age 45, the annuity provides a guaranteed income percentage increase for each year your clients wait before beginning income payments (minimum waiting period is one index year). Any such increase may be counteracted if index returns result in a Performance Credit that is zero or negative.

We establish the terms of the income percentages, income percentage increases, and the Income Payment waiting period on the date your clients sign their application, which may differ from the terms stated here. Current terms for new business contracts are included in the Income Benefit Term Sheet Supplement available at www.allianzlife.com/
RILAincomeadvrates. Lifetime income payments can begin on any Index Anniversary once the eligible person reaches age 50, and no later than age 100 after a minimum waiting period of one index year. For joint income payments, the age of the younger eligible person will be used to determine income percentages, income percentage increases, and when income payments begin. If we receive additional purchase payments after the Index Effective Date, the income percentage for those payments is determined by the eligible person's age on the next Index Anniversary that occurs on or after we receive a purchase payment.

An eligible person is the contract owner and their spouse as long as the spouse is an owner or sole primary or sole contingent beneficiary as specified in the prospectus.



SUSTAIN VALUE with increasing income potential

Our groundbreaking Increasing Income option provided by the Income Benefit rider can help clients sustain the value of their retirement income amid the current inflationary environment and beyond.

Why consider the Increasing Income option?

Given heightened concerns for inflationary environments and beyond, investors will need solutions with increasing income potential to maintain their purchasing power as the cost of living rises.

Our Increasing Income option can help in three ways:

- Straightforward design. The annual maximum payments will increase based on a weighted average of Performance Credits and locked Index Option Values.
- 2. No decreases ever. Every time your clients get an increase, they're guaranteed to receive the higher payment for the rest of their life.¹
- 3. More opportunities to increase income can arise for clients, since this income payment option can help to minimize the need to overcome fees, index losses, previous income payments, or even a depleted contract value.

Allianz has a history of providing income increases.

For over 15 years, our fixed index annuities (FIAs) and income benefits (either built in or through an optional rider for an additional cost) have provided increases to many of our customers.

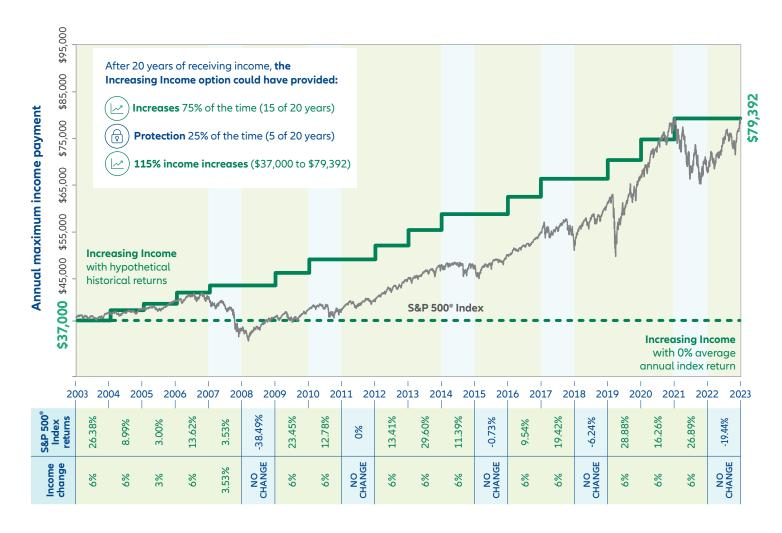
Allianz Index Advantage Income ADV® Variable Annuity and its Income Benefit rider use the same method of increasing income as our FIAs.



¹Assumes your client doesn't take more than the annual maximum income payment. Once established, the annual maximum income payment can only decrease if your client takes an excess withdrawal. Excess withdrawals reduce the contract value, income payments, and any guaranteed death benefit value, and may end the contract.

²The total number of fixed index annuity (FIA) contracts used for this analysis was 50,363 and represents any increase of any amount in a given year. Income benefits were elected from 1/1/2008 (when the first contract eligible for annual reset method income increases was elected) through 12/31/2022, and would have been eligible to receive interest credits from 1/1/2009 through 12/31/2023. Income increases are reflective of multiple FIA products and income benefits that were available at that time. Individual contracts may have seen varying amounts of income increases. There is no guarantee a contract will receive an increase in any given year. Results for fixed index contracts are not a prediction of results for variable contracts, as they will vary. Past results are not a guarantee of future results.

20 years of increasing income potential and a level of protection



A hypothetical historical example

This chart assumes a hypothetical client purchased Allianz Index Advantage Income ADV® Variable Annuity at age 55, and accumulated \$500,000 after 10 years in deferral.

At age 65, the client chose the Increasing Income option with single payments with a Lifetime Income Percentage of 7.40%, which could have generated an initial annual income payment of 37,000 ($500,000 \times 7.40\% = 37,000$).

Let's see how the Increasing Income option could have worked after 20 years of income.

This chart shows the **initial annual income payment (\$37,000)** starting in 2003 and increasing over the next 20 years. It assumes actual historical S&P 500® Index data from 1/1/2004 to 12/31/2023 with 100% allocation to the Index Protection Strategy with Cap, assuming no change in the hypothetical cap of 6% during the income period. Past performance is no guarantee of future results.

This hypothetical example is provided for illustrative purposes only and is not intended to predict or project actual results. Because the annuity did not exist during the entire time frame shown, and the Index Effective Date cannot be on the 29th, 30th, or 31st of the month, this represents hypothetical historical information only and reflects assumed rates, which are not guaranteed. Actual rates that could have been applied over this time frame would have been different from the figures shown in this example and in some cases may be significantly higher or lower depending on a number of factors, including market conditions.

Although an external market index or indexes will affect your Index Option Values, the index options do not directly participate in any stock or equity investments, and are not a direct investment in an index, stock, or index fund. The external market index value does not include the dividends paid on the stocks underlying a stock index. These examples do not reflect the deduction of annual contract fees or charge.



DEMONSTRATE VALUE with fintech integration

Leveraging your preferred existing financial planning software, we can help you demonstrate the value of integrating insurance solutions to help your clients feel more prepared for retirement.





CASE STUDIES


Seeking to improve outcomes? Our fintech case studies, based on assumptions, demonstrate the potential impact of incorporating Allianz Index Advantage Income ADV® Variable Annuity into a retirement portfolio for a hypothetical married couple. This potential strategy could help them seek less pressure on their portfolio and better projected outcomes.



eMoney case study IAIP-175



MoneyGuidePro case study **IAIP-045**



RightCapital case study IAIP-223

Dedicated fintech team

Our fintech team can show you how to model Allianz® registered Index-linked annuities within your specific client scenarios. Put our fintech experience to work for you.

→ CONTACT A MEMBER OF OUR TEAM for assistance at fintechconsulting@allianzlife.com.

Fintech consultants provide education and information related to our products and do not provide financial or investment advice.



The AZL® Government Money Market Fund is only used to hold purchase payments until they are allocated to the Index Options and is not available for selection by an owner. Assets held in the Fund can lose money. Although the Fund seeks to preserve the investment value at \$1.00 per share, it cannot guarantee it will do so. Assets held in the Fund are not insured or guaranteed by the Federal Deposit Insurance Corporation or any other government agency. The Fund's sponsor has no legal obligation to provide financial support to the Fund, and you should not expect that the sponsor will provide financial support to the Fund at any time. The Fund is managed by an affiliate of Allianz Life Insurance Company of North America and Allianz Life Financial Services, LLC. All are affiliated companies. The Fund is subadvised. The subadvisor may have a public mutual fund with an investment objective that is similar to that of this Fund. These are separate portfolios that will have different performance due to differing fees, expenses, relative cash flows, portfolio sizes, and other factors. Please see the product and Fund prospectus for more information regarding the fees associated with the Fund.

The S&P 500° Index is comprised of 500 stocks representing major U.S. industrial sectors.

S&P® is a registered trademark of Standard & Poor's Financial Services LLC ("S&P"). This trademark has been licensed for use by S&P Dow Jones Indices LLC and its affiliates. S&P® and S&P 500® are trademarks of S&P. These trademarks have been sublicensed for certain purposes by Allianz Life Insurance Company of North America ("Allianz"). The S&P 500 is a product of S&P Dow Jones Indices LLC and/or its affiliates and has been licensed for use by Allianz. Allianz products are not sponsored, endorsed, sold, or promoted by S&P Dow Jones Indices LLC, Dow Jones, S&P, or their respective affiliates and neither S&P Dow Jones Indices LLC, Dow Jones, S&P, or their respective affiliates make any representation regarding the advisability of investing in such product.

The NASDAQ-100 Index® includes 100 of the largest domestic and international non-financial securities listed on The NASDAQ Stock Market® based on market capitalization.

NASDAQ®, and Nasdaq-100 Index®, are registered trademarks of Nasdaq, Inc. (which with its affiliates is referred to as the "Corporations") and are licensed for use by Allianz Life Insurance Company of North America. The Product(s) have not been passed on by the Corporations as to their legality or suitability. The Product(s) are not issued, endorsed, sold, or promoted by the Corporations.

THE CORPORATIONS MAKE NO WARRANTIES AND BEAR NO LIABILITY WITH RESPECT TO THE PRODUCT(S).

The Russell 2000° Index is an equity index that measures the performance of the 2,000 smallest companies in the Russell 3000° Index, which is made up of 3,000 of the biggest U.S. stocks. The Russell 2000° Index is constructed to provide a comprehensive and unbiased small-cap barometer and is completely reconstituted annually to ensure larger stocks do not affect the performance and characteristics of the true small-cap index. The Russell 2000° Index (the "Index") is a trademark of Frank Russell Company ("Russell") and has been licensed for use by Allianz

Life Insurance Company of North America ("Allianz"). Allianz products are not in any way sponsored, endorsed, sold, or promoted by Russell or the London Stock Exchange Group companies ("LSEG") (together the "Licensor Parties") and none of the Licensor Parties make any claim, prediction, warranty, or representation whatsoever, expressly or impliedly, either as to (i) the results to be obtained from the use of the Index (upon which the Allianz product is based), (ii) the figure at which the Index is said to stand at any particular time on any particular day or otherwise, or (iii) the suitability of the Index for the purpose to which it is being put in connection with the Allianz product. None of the Licensor Parties have provided or will provide any financial or investment advice or recommendation in relation to the Index to Allianz or to its clients. The Index is calculated by Russell or its agent. None of the Licensor Parties shall be (a) liable (whether in negligence or otherwise) to any person for any error in the Index or (b) under any obligation to advise any person of any error therein.

The EURO STOXX 50°, provides a blue-chip representation of supersector leaders in the Eurozone. The index covers 50 stocks from 11 Eurozone countries: Austria, Belgium, Finland, France, Germany, Ireland, Italy, Luxembourg, the Netherlands, Portugal, and Spain.

The EURO STOXX 50° is the intellectual property (including registered trademarks) of STOXX Limited, Zurich, Switzerland ("STOXX"), Deutsche Börse Group, or their licensors, which is used under license. Allianz products are neither sponsored nor promoted, distributed or in any other manner supported by STOXX, Deutsche Börse Group, or their licensors, research partners, or data providers and STOXX, Deutsche Börse Group, and their licensors, research partners, or data providers do not give any warranty, and exclude any liability (whether in negligence or otherwise) with respect thereto generally or specifically in relation to any errors, omissions, or interruptions in the EURO STOXX 50 or its data.

The iShares® MSCI Emerging Markets ETF is distributed by BlackRock Investments, LLC. iShares®, BLACKROCK®, and the corresponding logos are registered trademarks of BlackRock, Inc. and its affiliates ("BlackRock") and are used under license. These trademarks have been licensed for certain purposes by Allianz Life Insurance Company of North America ("Allianz") and its wholly-owned subsidiaries. Products offered by Allianz or its wholly-owned subsidiaries are not sponsored, endorsed, sold, or promoted by BlackRock, and purchasers of such products do not acquire any interest in the iShares® MSCI Emerging Markets ETF nor enter into any relationship of any kind with BlackRock. BlackRock makes no representations or warranties, express or implied, to the owners of any products offered by Allianz or its wholly-owned subsidiaries, or any member of the public regarding the advisability of purchasing a product from Allianz or its wholly-owned subsidiaries. BlackRock has no obligation or liability for any errors, omissions, interruptions, or use of the iShares MSCI Emerging Markets ETF or any data related thereto, or with the operation, marketing, trading, or sale of any products or services offered by Allianz and its wholly-owned subsidiaries.

True to our promises so you can be true to yours®

Products are issued by:

Allianz Life Insurance Company of North America

5701 Golden Hills Drive Minneapolis, MN 55416-1297

Products are distributed by:

Allianz Life Financial Services, LLC

5701 Golden Hills Drive Minneapolis, MN 55416-1297 www.allianzlife.com | 800.624.0197 Member FINRA A leading provider of annuities and life insurance, Allianz Life Insurance Company of North America (Allianz) bases each decision on a philosophy of being true: True to our strength as a key part of a leading global financial organization. True to our passion for making wise investment decisions. True to building a culture where everyone feels welcomed, included, and valued. And true to the people we serve, each and every day.

Through a line of innovative products and a network of trusted financial professionals, and with 3.9 million contracts issued, Allianz helps people as they seek to achieve their financial and retirement goals. Founded in 1896, Allianz is proud to play a vital role in the success of our global parent, Allianz SE, one of the world's largest financial services companies.

While we are proud of our financial strength, we are made of much more than our balance sheet. By being true to our commitments and keeping our promises, we believe we make a real difference for our clients. It's why so many people rely on Allianz today and count on us for tomorrow – when they need us most.

All annuity contract and rider guarantees and annuity payout rates are backed by the claims-paying ability of the issuing insurance company. They are not backed by the broker/dealer from which this annuity is purchased, by the insurance agency from which this annuity is purchased, or any affiliates of those entities, and none makes any representations or guarantees regarding the claims-paying ability of Allianz Life Insurance Company of North America (Allianz). Guarantees do not apply to the performance of the variable subaccount, which will fluctuate with market conditions.

Guarantees are backed solely by the financial strength and claims-paying ability of Allianz Life Insurance Company of North America and do not apply to the performance of the variable subaccounts, which will fluctuate with market conditions.

- Not FDIC insured May lose value No bank or credit union guarantee
- Not a deposit Not insured by any federal government agency or NCUA/NCUSIF

This content does not apply in the state of New York.

Product and feature availability may vary by state, broker/dealer, and registered investment adviser.

For registered investment adviser use only – not for use with the public.